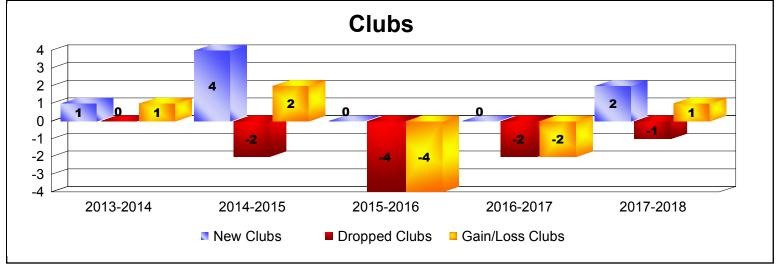
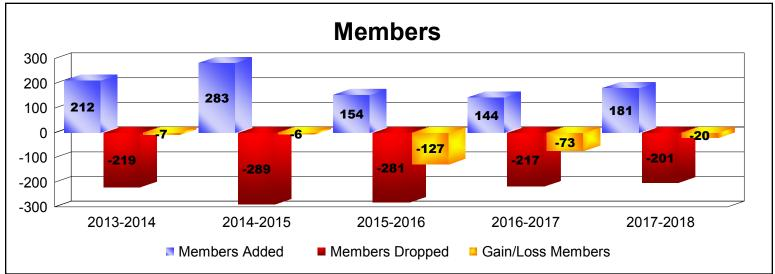
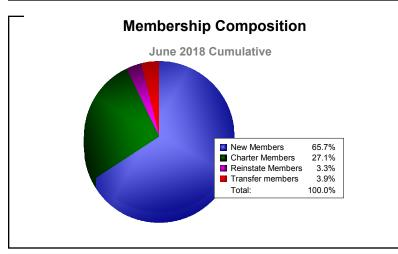
District 18 I

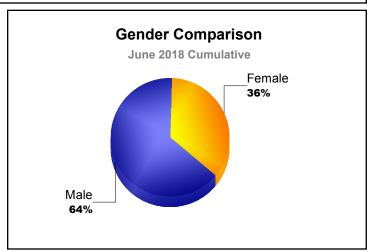
As of June 2018 Cumulative

Year	New Clubs	Dropped Clubs	Gain/ Loss Clubs	New Members	Charter Members	Reinstate Members	Transfer Members	Total Member Added	Total Members Dropped	Gain/ Loss Members
2013-2014	1	0	1	163	32	7	10	212	-219	-7
2014-2015	4	-2	2	151	113	6	13	283	-289	-6
2015-2016	0	-4	-4	131	1	14	8	154	-281	-127
2016-2017	0	-2	-2	122	3	8	11	144	-217	-73
2017-2018	2	-1	1	119	49	6	7	181	-201	-20
Average	1	-2	0	137	40	8	10	195	-241	-47









MBR0065 Page 1 of 1 8/27/2018 9:25:00AM